"Stay Connected with Heyco" Strain Relief Bushings

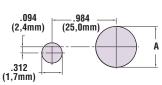


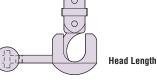
Heyco[®] Euro Strain Relief Bushings

CEE Series

WILL FI Cross Section	T THESE CABLES Approximate Diameter		PANEL DI A Mounting Hole Dia.		MENSIONS Maximum Panel Thickness		PART NO. Black	DESCRIPTION	B Body Length	
	in.	mm.	in.	mm.	in.	mm.			in.	mm.
Round	.300	7,6	.625	15,9	.125	3,2	3772	SR 6P10 CEE	.671	17,0
Round	.325- .360	8,3- 9,1	.625	15,9	.125	3,2	3776	SR 6P30 CEE	.625	15,9

Standard color black. Consult Heyco for white and other colors.





.281 (7,1mm) for Part #3772 .254 (5,9mm) for Part #3776



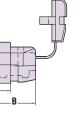
For European Requirements

Designed to meet those requirements wherein the Strain Relief device must remain attached to the panel during cable removal or replacement.

- Button lock, flexibly connected to the bushing, mounts into a hole alongside the bushing.
- Button lock secures the bushing to the panel during cable removal or replacement.



Heyco[®] T-Bar







Flammability Rating **Temperature Range**

Nvlon 6/6

Recognized under Underwriters' Laboratories File E15331 (SRs Only) (SRs Only) 94V-2

-.04°F (-18°C) to 221°F (105°C)



- Part No. 3791, T-bar available in black only.
- During cable removal or replacement, the T-Bar prevents complete removal of the strain relief bushing from the panel, reducing the risk of losing the bushing.
- For use in mounting holes .625" (16,0 mm) and smaller.
- Snap T-Bar onto the strain relief bushing strap (linking body to key piece), then feed it into the panel mounting hole.

